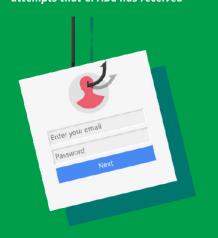


#### **INDEX**

What is a BEC?	1
Three Stages of BEC	2
BEC Examples	3
5 Varieties of BEC	4
Defence Tips & Techniques	5

All examples are screenshots of real phishing attempts that CPABC has received



Prepared By Anthony Green - Security Engineer

### What is a Business Email Compromise?

Also known as a BEC attack, it is a type of phishing attack in which a cybercriminal impersonates a high-level executive or other trusted contact and uses social engineering techniques to trick an email recipient into transferring funds into a fraudulent account.







## 2. Lay the Groundwork

Attackers attempt to build relationships with individuals who have access to financial accounts. They often use a combination of phone calls and "spoofed" or hacked email messages, which appear as though they are coming from a trusted source (like a CEO,CFO, or firm). Multiple communications can take place over days, weeks, or even longer in order to create a sense of trust and familiarity.



#### 1. Do the Research

The attacker will identify an organization and/or the targeted individuals. They will then gather information using social media channels, publicly available data, and phone calls, developing profiles they can draw on to create believable communications.



## 3. Set the Trap

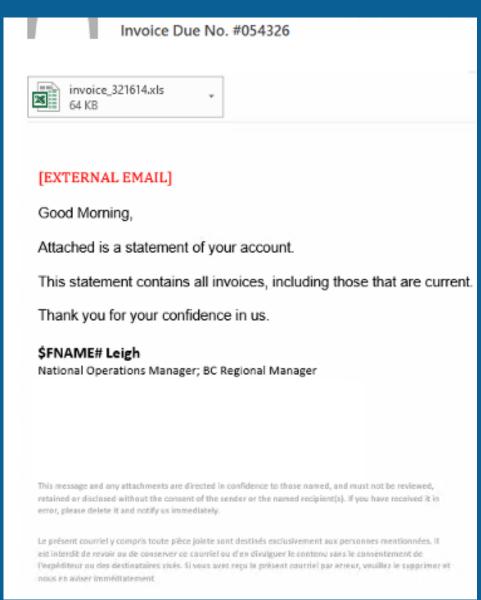
Ultimately, the attacker asks the target to initiate a wire transfer for a seemingly legitimate business reason. Because the target believes the attacker is someone they trust, they often act on the request without reservation.



## Real Life Phishing Examples

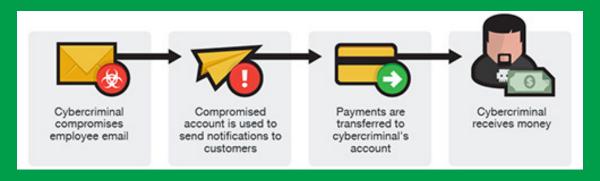


In these 2 examples, you can see that the cybercriminal is reaching out as if they have already created a relationship. In both these cases, the attackers took over the accounts and sent emails impersonating the victim.

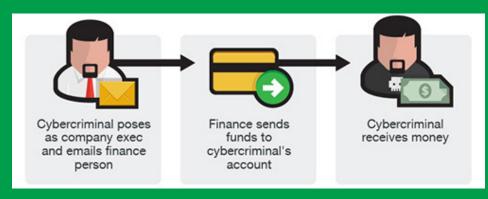




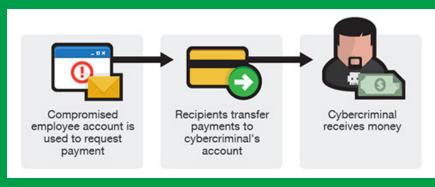
# 5 Varieties of Business Email Compromise



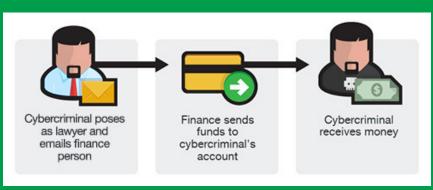
Bogus Invoice Scheme



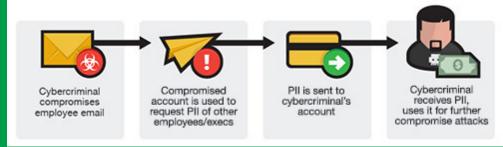
**CEO Fraud** 



Account Compromise



Attorney Impersonation



**Data Theft** 

\*PII - Personally Identifiable Information



# **How to Stay Ahead!**

## Tips & Techniques

- Be careful about your social media posts and connections, consider all information shared to be public and permanent.
- Be on guard with all unsolicited emails and phone calls. Even seemingly small pieces of information - like vendor names and vacation schedules - are useful to cybercriminals.
- Verify originating email addresses and phone numbers when sensitive requests are made. These details can be spoofed by attackers to make them look legitimate.
- Keep yourself protected by using preventive measures such as spam filters, antivirus or anti-malware software, two-factor authentication, and firewalls.
- If you receive an email from a source you know but it seems suspicious, contact that source with a new email or phone call, rather than just hitting reply.
- Report any suspicious-looking emails to your IT department.



<sup>1.</sup> https://www.trendmicro.com/vinfo/mx/security/news/cybercrime-and-digital-threats/billion-dollar-scams-the-numbers-behind-business-email-compromise

